# **DA-820C Series**

x86 3U 19-inch rackmount, IEC 61850, native PRP/HSR computer with 7th Gen Intel® Core™ CPU



#### **Features and Benefits**

- IEC 61850-3, IEEE 1613, and IEC 60255 compliant for power substation automation systems
- EN 50121-4 compliant for railway wayside applications
- 7th Generation Intel® Xeon® and Core™ Processor
- · 2 built-in SODIMM ECC DDR4 memory slots; up to 64 GB total capacity
- 4 hot-swappable SSD slots; support Intel® RST RAID 0/1/5/10
- Highly reliable design, supporting dual power and PRP/HSR technology (with PRP/HSR expansion module)
- 1 PCIe x16, 1 PCIe x4, 2 PCIe x1, and 1 PCI slots for expansion modules
- Redundant power supply (100 to 240 VAC/VDC)

#### Certifications



### Introduction

The DA-820C Series is a high-performance 3U rackmount industrial computer built around a 7th generation Intel® Core<sup>™</sup> i3, i5, i7 or Intel® Xeon® processor. The computer comes with 3 display ports (HDMI x 2, VGA x 1), 5 USB ports, 4 gigabit LAN ports, two 3-in-1 RS-232/422/485 serial ports, 6 DI ports, and 2 DO ports. The DA-820C is also equipped with 4 hot swappable 2.5" HDD/SSD slots that support Intel® RST RAID 0/1/5/10 functionality.

The DA-820C complies with IEC-61850-3 and IEEE 1613 standards to deliver stable and reliable system operation for power applications. The computer also complies with the IEC 60255 standards, which cover the protection of electrical relays in a smart substation. IEC 60255 is one of the most widely used standards for testing relays and protection equipment, and compliance with the standard ensures that the DA-820C will work reliably and seamlessly with IEDs as part of a robust substation automation system.

EN 50121-4 compliance confirms that the DA-820C can deliver stable and reliable system operations in rail wayside applications, such as station SCADA systems, wayside disaster prevention, traction power, and signaling and safety systems to provide an integrated view of your smart rail setup.

The robust, rack-mountable design provides the hardened protection needed for applications in various industrial environments.

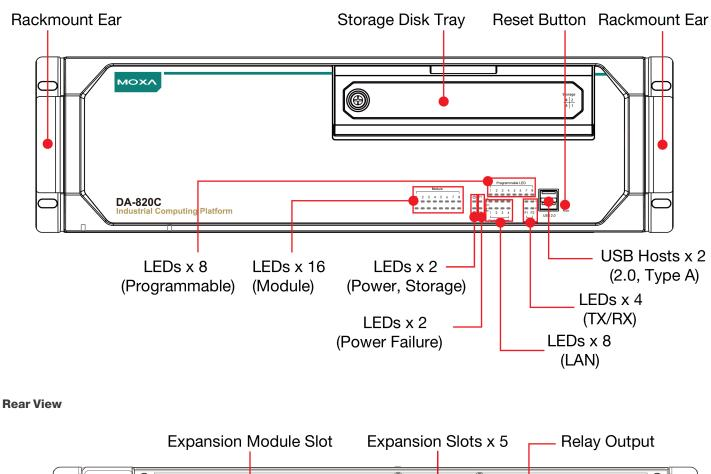
#### **Proactive Monitoring Function**

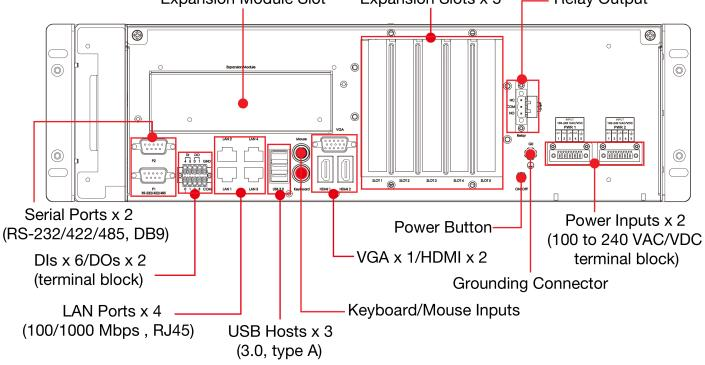
Moxa Proactive Monitoring is a small-footprint, resource-friendly, easy-to-use utility that allows users to track a number of system parameters. Users can view the current parameter values for these key parts by simply clicking on the icons corresponding to the parameters in the user interface. User-defined key part indicators (KPIs) are used to monitor the computer's key parts. Visible and/or audio alerts are triggered automatically via relay and SNMP traps when these KPIs exceed their preset threshold values, making it extremely convenient for operators to avoid system downtime by setting up predictive maintenance tasks well in advance.



# Appearance

#### **Front View**







# **Specifications**

Computer

Computer		
CPU	Intel® Core <sup>™</sup> Processors Xeon E3-1505M v6, 4C/8T, 3GHz Intel® Core <sup>™</sup> Processors Xeon E3-1505L v6, 4C/8T, 2.2GHz Intel® Core <sup>™</sup> Processors i7-7820EQ, 4C/8T, 3GHz Intel® Core <sup>™</sup> Processors i5-7442EQ, 4C/4T, 2.1GHz Intel® Core <sup>™</sup> Processors i3-7102E, 2C/2T, 2.1GHz	
System Memory Slot	SODIMM DDR4 slot x 2	
DRAM	64 GB max. capacity (SODIMM x 2, each supporting 2400 MHz and 32 GB maximum per module) ECC RAM only supports i3 CPU and Xeon CPU models	
Graphics Controller	Intel® Xeon® E3-1505MV6: Intel® HD Graphics P630 Intel® Xeon® E3-1505LV6: Intel® HD Graphics P630 Intel® Core™ i7-7820EQ: Intel® HD Graphics 630 Intel® Core™ i5-7442EQ: Intel® HD Graphics 630 Intel® Core™ i3-7102E: Intel® HD Graphics 630	
Storage Slot	2.5-inch HDD/SSD slots x 4	
Supported OS	Windows 10 Embedded IoT Ent 2019 LTSC 64-bit Linux Debian 9 Note: OS available by CTOS	
Supported Driver	Windows Server 2016	
Computer Interface		
Video Output	HDMI x 2, HDMI connector (type A) VGA x 1, 15-pin D-sub connector (female)	
Serial Ports	RS-232/422/485 ports x 2, software selectable (DB9 male)	
USB 2.0	USB 2.0 hosts x 3, type-A connectors 2 ports in the front, 1 port inside the computer	
USB 3.0	USB 3.0 hosts x 3, type-A connectors 2 ports in the rear	
Expansion Slots	PCIe x16 slot x 1 PCIe x4 slots x 1 PCIe x1 slots x 2 PCI slots x 1	
Ethernet Ports	Auto-sensing 10/100/1000 Mbps ports (RJ45 connector) x 4	
ТРМ	TPM v2.0	
Digital Input	DIs x 6	
Digital Output	DOs x 2	
LED Indicators		
System	Power x 1 Storage x 1 Programmable x 8	
Serial	2 per port (Tx, Rx)	
LAN	8 per port (10/100/1000 Mbps)	
Serial Interface		
Baudrate	300 bps to 115.2 kbps	
Connector	DB9 male	



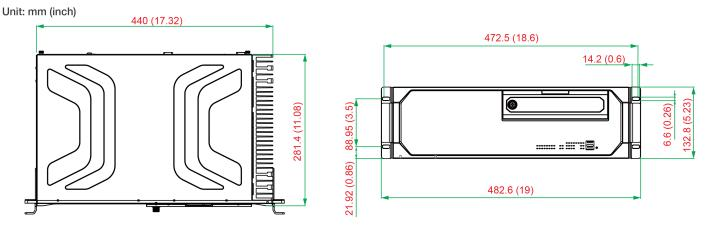
ESD	8 kV (level 4)	
Isolation	2 kV	
Serial Standards	RS-232/422/485	
Surge	2 kV	
	2 NV	
Serial Signals RS-232	TxD, RxD, RTS, CTS, DTR, DSR, DCD, GND	
RS-422		
	Tx+, Tx-, Rx+, Rx-, GND	
RS-485-2w	Data+, Data-, GND	
RS-485-4w	Tx+, Tx-, Rx+, Rx-, GND	
Power Parameters		
Power Button	Reset button (front panel) ON/OFF (rear panel)	
Power Consumption	100 W (max.)	
Physical Characteristics		
Dimensions (without ears)	440 x 132.8 x 281.4 mm (17.3 x 5.2 x 11.1 in)	
Housing	Metal	
Installation	19-inch rack mounting	
Weight	14,000 g (31.11 lb)	
Environmental Limits		
Operating Temperature	Standard Models: -25 to 55°C (-13 to 131°F) Wide Temp. Models: -40 to 70°C (-40 to 158°F)	
Storage Temperature (package included)	-40 to 85°C (-40 to 185°F)	
Ambient Relative Humidity	5 to 95% (non-condensing)	
Standards and Certifications		
EMC	EN 61000-6-2/-6-4	
EMI	CISPR 32, FCC Part 15B Class A	
EMS	IEC 61000-4-2 ESD: Contact: 8 kV; Air: 15 kV IEC 61000-4-3 RS: 80 MHz to 1 GHz: 10 V/m IEC 61000-4-4 EFT: Power: 4 kV; Signal: 4 kV IEC 61000-4-5 Surge: Power: 4 kV; Signal: 4 kV IEC 61000-4-6 CS: 10 V IEC 61000-4-8: 20 A/m IEC 61000-4-11 DIPs	
Power Substation	IEC 61850-3, IEEE 1613	
Protection Relay	IEC 60255	
Safety	IEC 60950-1, IEC 62368-1, UL 62368-1	
Shock	IEC 60068-2-27, IEC 60870-2-2, IEC 61850-3 Edition 1.0	
Declaration		
Green Product	RoHS, CRoHS, WEEE	



### MTBF

Time	325,730 hrs	
Standards	Telcordia SR332	
Warranty		
Warranty Period	3 years	
Details	See www.moxa.com/warranty	
Package Contents		
Device	1 x DA-820C Series computer	
Installation Kit	1 x rack-mounting ear	
Documentation	1 x quick installation guide 1 x warranty card	
Note	This product requires additional modules (sold separately) to function.	

## **Dimensions**



# **Ordering Information**

Model Name	CPU	Power Input 100-240 VAC/VDC	Operating Temp.
DA-820C-KL3-H-T	i3-7102E	Single Power	-40 to 70°C
DA-820C-KL3-HH-T	i3-7102E	Dual Power	-40 to 70°C
DA-820C-KL5-H-T	i5-7442EQ	Single Power	-40 to 70°C
DA-820C-KL5-HH-T	i5-7442EQ	Dual Power	-40 to 70°C
DA-820C-KLXL-H-T	Xeon E3-1505L v6	Single Power	-40 to 70°C
DA-820C-KLXL-HH-T	Xeon E3-1505L v6	Dual Power	-40 to 70°C
DA-820C-KL7-H	i7-7820EQ	Single Power	-25 to 55°C
DA-820C-KL7-HH	i7-7820EQ	Dual Power	-25 to 55°C
DA-820C-KLXM-H	Xeon E3-1505M v6	Single Power	-25 to 55°C
DA-820C-KLXM-HH	Xeon E3-1505M v6	Dual Power	-25 to 55°C



# **Accessories (sold separately)**

#### Expansion Modules

DN-SP08-I-DB	8-port RS-232/422/485 PCIe serial module (DB9 connector, software selectable)		
DN-SP08-I-TB	8-port RS-232/422/485 PCIe serial module (Terminal Block, software selectable)		
DN-LN04-RJ	4-port 10/100/1000 Mbps PCIe LAN module (RJ-45 connectors)		
DA-PRP-HSR	PRP, HSR expansion module, PCIe interface		
DA-IRIG-B-S-02-T	IRIG-B expansion module, PCI interface, 1 fiber IRIG-B in, 1 DB9M in/out, 1 DB9M out		
DA-IRIG-B-S-04-T	IRIG-B expansion module, PCI interface, 1 fiber IRIG-B in, 1 DB9M in/out, 3 DB9M out		
DE-GX02-SFP-T	2-port 1000 Mbps fiber card, SFP slot x 2, PCIe interface (SFP module excluded)		
DE-FX02-SFP-T	2-port 100 Mbps fiber card, SFP slot x 2, PCIe interface (SFP module excluded)		
Connectors			
Mini DB9F-to-TB	DB9 female to terminal block connector		
Cables			
Cables			
CBL-RG58AUBNCMF9-150	DB9 female to BNC male cable for the DA-IRIG-B-S-02-T and DA-IRIG-B-S-04-T, 1.5 m		
@ Maxa Ina All rights reserved Lindated Dec 17, 2010			

 $\ensuremath{\mathbb{C}}$  Moxa Inc. All rights reserved. Updated Dec 17, 2019.

This document and any portion thereof may not be reproduced or used in any manner whatsoever without the express written permission of Moxa Inc. Product specifications subject to change without notice. Visit our website for the most up-to-date product information.

